CENT switch



25-S1

CELLULAR SWITCH

FEATURES

- Full cellular with automatic network selection
- Control 1 gate/door/device
- Up to 20 app, text, and voice users*
- Push and/or email event and status notifications.
- Cloud-based access control management
- IP65-rated polycarbonate enclosure









* Maximum number is dependent on plan.

powered by



SUMMIT CONTROL

GET THE SUMMIT CONTROL SIERRA APP





A REMOTE CONTROL FOR ANYTHING

Whatever you need to control remotely, we've got you covered and then some.

POWFRFULLY FXPANDABLE

It's a multi-door access control solution that grows. Network multiple units together and manage multiple entries via Summit Control.

RUGGED AND DURABLE

This unit has been engineered to stand up to the elements for years to come.

DISCREET AND SECURE

Place this unit in a secure location for an added level of protection, and control and manage everything remotely.







SPECIFICATIONS

PHYSICAL

Dimensions $8.97"(H) \times 7.09"(W) \times 2.44"(D)$

Shipping Weight 4 lbs.

ELECTRICAL

Input 12–24 VDC

12-VDC power supply included (PS-12DC1)

Current Draw less than 330 mA @ 12 VDC

less than 160 mA @ 24 VDC

with relay latched

RELAY

Contact Rating 10 A @ 120 VAC / 24 VDC

Max Switching Voltage 250 VAC / 30 VDC

Max Switching Current 15 A

Max Switching Power 240 W / 2,770 VA

COMMUNICATION

Cellular Network 4G LTE

ENVIRONMENTAL


Operating Temperature -15 to 158 °F

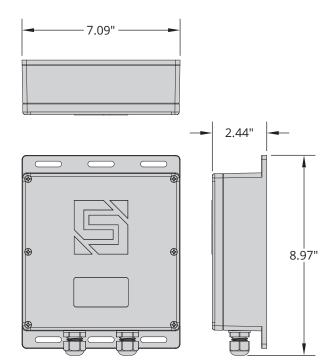
Enclosure Weather Rating IP65

▲ Actual voltage should be no more than 10% beyond specified range. Use of the included 12-VDC power supply is recommended.

CONTROL IT YOUR WAY







Unit includes two (2) pre-installed 3/8" NPT cable glands for wiring.

GET STARTED NOW!

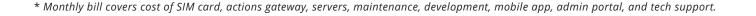
PAY JUST ONE BILL!*

Unit includes a SIM card preinstalled and ready for activation.

We do ALL the legwork for you!



visit summitcontrol.com



For more information, visit us online:

securitybrandsinc.com

